## **Demolition Permit Instructions**

- Login to ePermitting at: <a href="https://aca-oregon.accela.com/oregon/Default.aspx">https://aca-oregon.accela.com/oregon/Default.aspx</a> or Register to create a new account. Use ePermitting instructions at the City of Lincoln City website:
  Structural (Building) Permit, Mechanical Permit, and Inspection Information | City of Lincoln City, OR
- 2. Apply: Building Dept Application

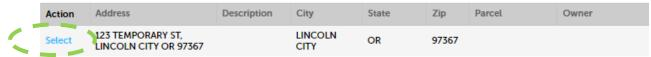


NOTE: Recent changes to the ePermitting website are not reflected in these instructions, so there will be a difference between the graphics we've used here and the ones you'll see on the current website.

- 3. Accept the Terms & Conditions
- 4. Continue Application
- 5. **Enter** Street number, AND first three letters of the street name: if you don't know the address use: 123 Tem



- 6. Hit Search
- 7. Hit Select



- 8. Click on City of Lincoln City Building Dept and a menu will appear below.
  - City of Lincoln City Building Dept
- 9. Select either Commercial or Residential Demolition



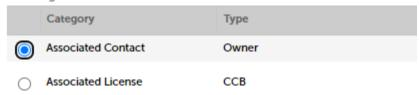
$\Box$
Residential - Demolition
Residential - Manufactured Dwelling Placement
Residential - Mechanical
Residential - Structural
Residential Dwelling Unit Fire Sprinkler System (
RV Park or Manufactured Home Park Area Develo



71011011	License itamber	License Type	Dasiness runne	333	
Edit Delete	OWNER-STR/MECH	ССВ	SEE PROPERTY OWNER INFORMATION	OWNER-STR/MECH	

- 10. Continue Application
- 11. Continue Application
- 12. Continue Application
- 13. Select from Account:

Showing 1-2 of 2





- 14. Continue Application
- 15. Job Value: 0
- 16. Category of Construction: Choose what fits your needs.
- 17. Description of Work: Demolish Single Family Home, Deck etc.
- 18. Continue Application
- 19. Category of Construction: Choose the closest fit. If OTHER, add the description.





May 2023

- 20. You are not required to add anything else until **Scheduled Demolition Start Date & Completion Date**
- 21. Enter how you plan to Demolish your structure
- 22. Enter Method of Transporting Demolished Material and Name of Disposal Site to be used



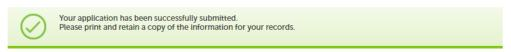
23. Let us know if you are retaining any meters or other items on the site:



- 24. Continue application
- 25. Upload attachments: example asbestos report etc.
- 26. Continue Application
- 27. Continue Application
- 28. Your Application has been successfully submitted

## Step 5: Completion

Receipt



## 123 TEMPORARY, LINCOLN CITY



